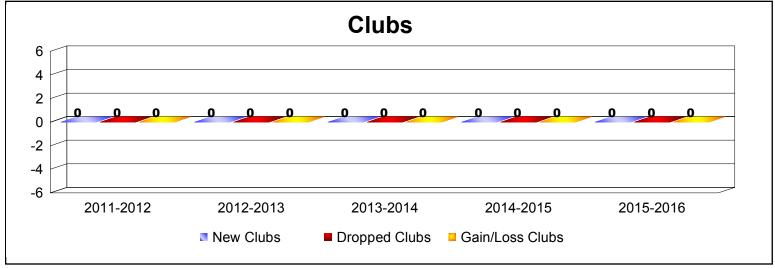
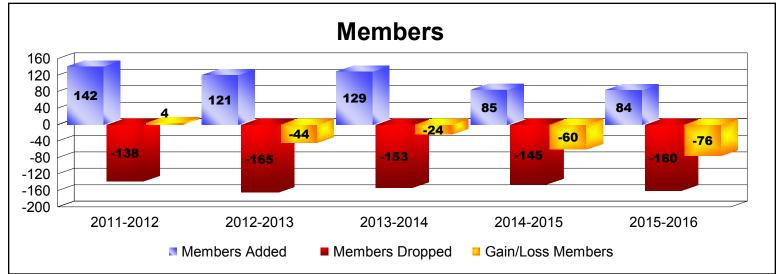
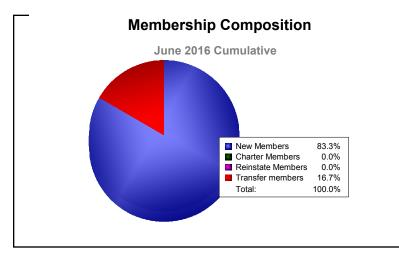
District 13 OH7

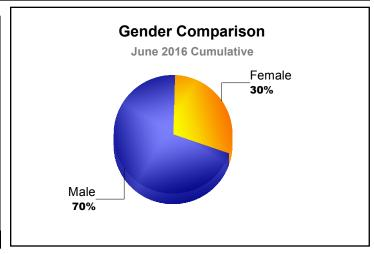
As of June 2016 Cumulative

Year	New Clubs	Dropped Clubs	Gain/ Loss Clubs	New Members	Charter Members	Reinstate Members	Transfer Members	Total Member Added	Total Members Dropped	Gain/ Loss Members
2011-2012	0	0	0	133	0	2	7	142	-138	4
2012-2013	0	0	0	116	0	3	2	121	-165	-44
2013-2014	0	0	0	102	5	9	13	129	-153	-24
2014-2015	0	0	0	70	2	8	5	85	-145	-60
2015-2016	0	0	0	70	0	0	14	84	-160	-76
Average	0	0	0	98	1	4	8	112	-152	-40









MBR0065 Page 1 of 1 9/15/2016 10:45:30AM